ISSN impresa ISSN online

0717-3644 0718-221X Maderas. Ciencia y tecnología 18(3): 425 - 434, 2016 DOI: 10.4067/S0718-221X2016005000038

WOOD PLANING PROPERTIES OF AUSTRALIAN PLANTATION-GROWN Eucalypts

Benoit Belleville^{1,*}, Philip Ashley¹, Barbara Ozarska¹

ABSTRACT

Planing properties of seven Australian plantation-grown eucalypts were evaluated to provide recommendations on how these species should be machined and considered for the manufacture of high quality furniture and furnishings. The surface quality produced for each species was evaluated using eight planing conditions. All species performed well producing equivalent or better results than mature traditional furniture species, and could be used for high value furniture manufacturing. Tungsten carbide cutters produced better results than high-speed steel for most eucalypts and the grinding of a small chip-breaker usually produced improving results as the size of the chip-breaker was reduced. Grain orientation did not affect the planed surfaces for some species but planing with the grain usually produced better surface. Recovery and presence of torn grain could not be related to the wood density.

Keywords: Eucalyptus, machining, planning, plantation, surface quality, surface roughness.

INTRODUCTION

The decline in Australia's native forest log harvests is closely linked with increases in log harvests from plantation estate and decreased availability of tropical rainforest timber species suitable for furniture and other appearance product (Ozarska 1997). Australian plantations produced more than 75% of the 20,2 million cubic metres of logs harvested in 2011 even if accounting for less than 2% of the country's 125 million hectares of forest area (ABARES 2013). Established mainly for the production of timber and wood-based products, it consists of similar areas of softwood species and hardwood species. Hardwood plantation area around the country has increased by more than 31% over the past ten years (Gavran and Parsons 2011). Eucalypt plantation forestry has developed rapidly in recent years and is now dominated by commercial species like southern blue gum (Eucalyptus globulus; 55,1% by area) and shining gum (Eucalyptus nitens 24,2%) (Gavran 2012). Blackbutt (Eucalyptus pilularis) and flooded gum (Eucalyptus grandis) together comprise 2,7% where spotted gum (Corymbia maculata) comprises 2,2%. A further 5,6% includes eucalypts like mountain ash (Eucalyptus regnans) and Sydney blue gum (Eucalyptus saligna). The hardwood plantation production in Australia could increase to more than 14 million cubic metres per year by 2030 (ABARES 2013) and eucalypt plantation forestry could eventually fully replace supplies from native forests (Nolan et al. 2005). Extensive research has been conducted so far on growing eucalypts in plantations and primary processing (VicForests 2010). However, secondary processing of Australian plantation hardwoods for high value wood products has received little attention.

The machinability of a species is of particular importance in order to assess the facility in processing raw material into products with good quality surfaces (Kopač and Šali 2003). Wood species vary greatly in their behaviour under cutting tools (Malkoçoğlu and Özdemir 2006, Porankiewicz and Goli

¹The University of Melbourne, Faculty of Science, School of Ecosystem and Forest Sciences, Richmond, Victoria, Australia. *Corresponding author: benoit.belleville@unimelb.edu.au Received: 26.08.2015 Accepted: 23.03.2016

2014). It has been demonstrated that the properties of wood produced from intensively managed trees associated with short-rotation harvest are different from wood produced in natural stands (Bendtsen 1978). Thus, characterising the facility with which plantation-grown eucalypts can be machined into products where favourable machining properties are critical to good finish is essential. The project was designed to evaluate the potential of young eucalypts growing under short rotation planting conditions, as a resource for the manufacture of high quality furniture and furnishings. Planing operation was assessed to provide recommendations on how these species should be machined and which should be considered.

MATERIAL AND METHODS

Seven species were selected from a variety of locations in the south east of Australia, and ranged from 15 to 40 years in age (Table 1). 60 years of age Victorian ash (*Eucalyptus regnans/delegatensis*) was included as a comparison. The timber was selected from the butt log of the tree, and was cut from the heartwood at a location midway between the bark and pith. All of the timber was backsawn (Figure 1). Specimens were 35 mm thick, 40 mm wide, and 2 m long with moisture content (MC) of 10% prior to planing.

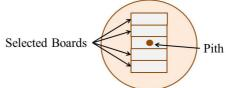


Figure 1. Sawing method used for timber preparation.

Species	Origin	Age	Air dry density at 12% MC (kg/m ³)	Mature wood ^b (kg/m ³)		
	Macksville	28	691			
Eucalyptus grandis			(11,6) ^a	804		
(flooded gum or rose gum)	Shepparton	22	721	804		
			(15,4)			
	Shepparton	25	779			
Eucalyptus saligna			(10,4)	806		
(Sydney blue gum)	Mildura	18	774	800		
			(12,4)			
	Lake Hume	40	871			
			(5,5)			
Corymbia maculata	Shepparton	25	888	969		
(spotted gum)			(3,4)	909		
	Mildura	18	798			
			(6,8)			
Eucalyptus camaldulensis	Mildura	17	696	854		
(river red gum)			(13,6)	0.04		
Eucalyptus sideroxylon	Lake Hume	40	925	1,060		
(red ironbark)		40	(6,8)	1,000		
Eucalyptus cladocalyx	Lake Hume	40	1,032	1,035		
(sugar gum)		40	(4,4)	1,035		
Eucalyptus globulus	Oxley	16	728			
(southern blue gum)			(10,5)	843		
	Alexandria	15	703	845		
			(6,1)			

 Table 1. Species included in the planing evaluation.

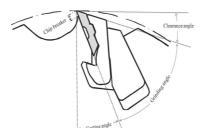
^a Coefficient of variation or Ratio of the standard deviation to the mean (%).
^b Air dry density of mature wood at 12% MC according to Kingston and Risdon (1961).

The surface quality produced for each species was evaluated using eight planing conditions (Table 2) on a Weinig Hydromat 23 moulder (Oberkochen, Germany). The surface finish achieved was evaluated using two cutter materials, high-speed steel (HSS) and tungsten carbide (HW). Using HW cutters, the effect of three different chip-breaker settings (2, 1, and 0,5 mm), a cutter block using a shear angle and three different cutting angles (30, 25, and 20°) were evaluated (Figure 2). A 2 mm cut was removed for each condition. The feed speed for all conditions was 10 m min⁻¹ to give a cutter pitch of 1,67 mm and cutter-head speed was 6000 rpm. Samples were fed through in order alternating through the species. Half of each group of timber was machined with the grain and the other half against the grain for each planing conditions. One thousand linear metres of the hardwood species were planed using every condition. In total, approximately seven thousand linear metres of timber was planed.

	Cutter Material	Cutting Angle	Shear Angle	Chip breaker (mm)	Tool Diameter & cutter extension (mm)	Grinding Angle	Clearance Angle	No of Cutters
1	HSS	25°	0°	2	125	55°	15°	4
2	HW	25°	0°	2	125	55°	15°	4
3	HW	25°	0°	1	125	55°	15°	4
4	HW	25°	0°	0,5	125/1	55°	15°	4
5	HW	25°	5°	1	125	55°	15°	2
6	HSS	30°	0°	6	161/20	34°	20°	2
7	HSS	25°	0°	8	161/20	40°	20°	2
8	HSS	20°	0°	8	161/20	39°	20°	2

Table 2. Planing co	onditions.
---------------------	------------

HSS: high-speed steel; HW: tungsten carbide



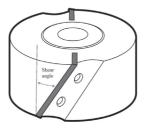


Figure 2. Cutter head and cutter knife geometry (adapted from Leitz 1997).

The grading system used was developed by CSIRO/Holmesglen Institute which was based on the worst affected area of the machined surface (Waugh and Rozsa 1991). Two people using sight and touch method graded the planed surface. The defects checked for were torn grain (torn and chipped grain are referred to as torn grain), raised grain and chip marks. A score was assigned to the worst defect of each type: 5) Unacceptable with defect a lot beyond repair; 4) Unacceptable with defect just beyond repair; 3) Acceptable with heavy sanding but undesirable; 2) Acceptable with moderate sanding but undesirable; 1) Acceptable with light sanding; 0) No defect present. Then, the scores allocated were encompassed into the overall score: 1) No defects and good surface sheen (i.e. very light sanding required); 2) No defects but slight surface sheen, or good surface sheen but slightly rough (i.e. very light sanding required); 3) No defects but no surface sheen (i.e. light sanding required); 4) Defects of grade 1 only (i.e. light sanding required); 5) Defects of grade 1 and 2 (i.e. moderate sanding required); 6) Defects of grades 1, 2 and occasionally 3 (i.e. heavy sanding required); 7) Several defects of grade 3 (i.e. heavy sanding required and only suitable for unseen surfaces); 8) One defect of grade 4 or 5 (i.e. sanding uneconomical); 9) Several defects of grade 4 or 5 (i.e. extreme sanding required); 10) Numerous defects of grade 4 and 5 (i.e. considered beyond sanding). If no defects were present then the sample would score between one and three. A sample graded one to four would be considered acceptable in furniture manufacture. The percentage of pieces scoring one to four would determine the percentage recovery for that species.

RESULTS AND DISCUSSION

Effect of cutter material on planing quality

A higher percentage of defect free pieces (i.e. scoring 1-3) was achieved using HW cutters (planing condition 2) instead of HSS cutters (planing condition 1) with Eucalyptus saligna (+11%), Eucalyptus grandis (+11%) and Eucalyptus sideroxylon (+7%) (Table 3). Both cutters materials returned a 75% of defect free pieces with *Eucalyptus camaldulensis*. The HSS cutters produced a higher return of defect free pieces over the run of one thousand linear metres than HW cutters for Eucalyptus cladocalyx (+15%) and *Eucalyptus globulus* (+11%). However, this would probably be reversed if planing larger quantities of timber. According to the manufacturer, HSS cutters continue to wear while HW cutters will settle down after 1000 m. Similar trend, although to a lesser extent, was observed with Corymbia maculata (+5%) and Eucalyptus regnans/delegatensis (+4%).

Planing condition		1 2			3		4		5		6		7		8	
	Defect free *	Acceptable	Defect free	Acceptable												
Eucalyptus regnans	45	97	41	92	59	93	68	100	44	100	41	91	51	86	40	87
Eucalyptus globulus	75	100	64	100	75	100	71	100	64	96	0	86	0	100	0	86
Eucalyptus saligna	26	87	37	92	30	96	0	100	22	100	0	100	0	100	0	66
Eucalyptus grandis	28	79	39	97	39	84	0	100	26	94	0	33	0	100	0	0
Corymbia maculata	32	78	27	84	27	81	46	100	22	86	33	93	33	93	46	86
Eucalyptus camaldulensis	75	100	75	100	37	100	25	100	25	87	25	75	25	100	25	50
Eucalyptus sideroxylon	57	100	64	100	78	100	71	100	57	100	7	86	7	93	7	86
Eucalyptus cladocalyx	53	100	38	92	50	100	57	100	57	93	14	71	36	100	21	71

Table 3. Percentage of defect free pieces and pieces considered acceptable for furniture for each planing condition.

* Pieces without any machining defects (i.e. scoring 1-3).
** Pieces acceptable for furniture manufacture or fit for purpose (i.e. scoring 1-4).
Backsawn (plainsawn) timber planed with and against the grain

Eucalyptus camaldulensis, Eucalyptus sideroxylon and Eucalyptus globulus all offered a 100% recovery (i.e. pieces acceptable for furniture manufacture scoring 1-4) using either of the cutters materials. The HW cutters produced significantly better recovery for *Eucalyptus grandis* compared to the HSS cutters (+18%). Overall, the HW cutters produced better results than the HSS for most plantation eucalypts with the exception of *Eucalyptus cladocalyx*. *Eucalyptus regnans* recovery was also slightly higher using the HSS cutters.

Effect of chip-breaker settings on planing quality

The grinding of a small chip-breaker into the planer knives usually improved results as the size of the chip-breaker was reduced from 2 to 0,5 mm (planing conditions 2-4). A 100% of acceptable pieces were produced using the HW cutters with the 0,5 mm chip-breaker (planing condition 4) for all studied species. Reducing the size of the chip-breaker helped increase the number of defect free pieces for most species except *Eucalyptus camaldulensis*. The grinding of a 0,5 mm chip-breaker into the planer knives for *Eucalyptus grandis* and *Eucalyptus saligna* resulted in no defect free pieces.

Effect of shear cutter on planing quality

The use of a shear angle cutter (planing condition 5) achieved some improvements on the percentage of pieces considered acceptable when compared with planing condition 2 (i.e. HW cutters with a 2 mm chip-breaker) for *Eucalyptus saligna*, *Eucalyptus cladocalyx*, and *Eucalyptus regnans*. The shear cutter generally produced a larger percentage of pieces with defects. Based on obtained results, the use of a shear angle cutter would not be recommended as it gave only marginal improvements for the range of plantation eucalypts tested. Still, those results were good considering that the shear cutter used two knives and could be better if a cutter block with four knives had been available.

Effect of cutting angle on planing quality

The cutting angle on the range of tools used in the tests was between 20° and 30° (planing conditions 6-8). The surfaces produced generally worsened or remained the same as a result of reducing the cutting angle. Based on the percentage of pieces considered acceptable for furniture the optimum cutting angle was usually 25° or 30° for planing most of the species.

Since improvements gained by reducing the cutting angle might be at the expense of increasing the power consumption, reducing the cutter life and sometimes increasing the cutting noise, the highest cutting angle achieving one hundred percent of pieces acceptable for furniture is probably the optimum for that species. However, if the amount of sanding required is minimised this will in turn reduce labour costs, reduce costs on purchasing abrasives and reduce power costs for the sander. The cutting angle for planing cutter-heads currently used in the Australian furnishing industry is approximately 27°.

Effect of planing with or against the grain on quality

The grain orientation did not affect the planed surfaces for *Eucalyptus globulus*, *Eucalyptus grandis*, *Eucalyptus camaldulensis*, or *Eucalyptus sideroxylon* (Table 4). This observation is in accordance with de Moura Palermo *et al.* (2014) who found that surface roughness of *Eucalyptus grandis* after planing was not affected by feed direction. A higher percentage of pieces acceptable for furniture manufacture or fit for purpose (i.e. scoring 1-4) were produced when the timber was planed against the grain for *Eucalyptus cladocalyx* and *Eucalyptus saligna*. Planing with the grain produced better quality surfaces for *Corymbia maculata*. There was some minor difference in the quality of the surfaces produced when the wood was planed with or against the grain within a species from different origins.

		I I	With the grain	1	Against the grain				
Species	Origin	Acceptable	Torn grain	Raised grain	Acceptable	Torn grain	Raised grain		
Eucalyptus	Macksville	100%	50%	0%	100%	37%	0%		
grandis	Shepparton	100%	100%	0%	100%	100%	0%		
Eucalyptus	Shepparton	75%	75%	0%	100%	50%	0%		
saligna	Mildura	88%	66%	11%	100%	57%	0%		
	Lake Hume	100%	50%	0%	85%	85%	0%		
Corymbia maculata	Shepparton	100%	50%	0%	100%	50%	0%		
	Mildura	71%	85%	0%	62%	87%	0%		
Eucalyptus camaldulensis	Mildura	100%	50%	0%	100%	100%	25%		
Eucalyptus sideroxylon	Lake Hume	100%	37%	0%	100%	33%	0%		
Eucalyptus cladocalyx	Lake Hume	89%	66%	0%	100%	50%	0%		
Eucalyptus	Oxley	100%	75%	0%	100%	100%	0%		
globulus	Alexandria	100%	0%	0%	100%	14%	0%		
Eucalyptus regnans	Central Highlands	100%	29%	0%	100%	40%	0%		

Table 4. Impact of planing with of	or against the grain on the	e percentage of pieces considered
acceptable for furniture p	ieces and exhibiting torn	grain or raised grain.

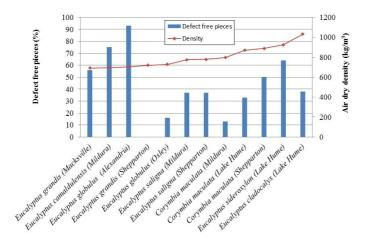
Pieces acceptable for furniture manufacture or fit for purpose (i.e. scoring 1-4). Backsawn (plainsawn) timber planed using the HW cutters with a 2 mm chip-breaker (planing condition 2).

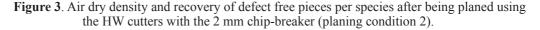
Planing quality comparison between species

The results for each of the species after being planed using the HW cutters with the 2 mm chipbreaker (planing condition 2) was chosen for the comparison between species since it represents a commonly used planing set-up and it is similar to the conditions recommended in ASTM D-1666. Sharpness of HW cutters would also be more consistent than that for HSS cutters over the duration of a planing trial. The aim of this comparison was to give an indication of the facility each species can be machined. *Eucalyptus regnans* has been plotted alongside the young, plantation-grown eucalypts as a comparison.

The recovery of defect free pieces for all studied eucalypts could not be directly related to the wood air dry density (*ADD*) (Figure 3). This observation is in accordance with Thoma *et al.* (2015) who studied the surface roughness of five different species after planing. However, the recovery for species such as *Eucalyptus grandis* and *Eucalyptus globulus* decreased drastically between locations as *ADD* increased. An opposite trend was observed for *Corymbia maculata* where recovery increased from 13% to 50% as *ADD* increased from 798 to 888 kg/m³. Both locations for *Eucalyptus saligna* delivered a recovery of 37% defect free pieces. However, *ADD* for the two sites were similar (i.e. 774 and 779 kg/m³).

Overall, the species performing the lowest results were *Corymbia maculata, Eucalyptus saligna, Eucalyptus grandis* and *Eucalyptus cladocalyx*. Interestingly, these species were out performed by *Eucalyptus camaldulensis* and *Eucalyptus sideroxylon*, two species figuring on either end of the *ADD* spectrum with 696 kg/m³ and 925 kg/m³, respectively. Most species produced equivalent or better results than *Eucalyptus regnans* (41%) with the exception of *Corymbia maculata. Eucalyptus globulus, Eucalyptus camaldulensis* and *Eucalyptus sideroxylon* all produced 100% of timber acceptable for furniture manufacturing. Based on this result, all of the species would be able to be planed well enough to be used for high value wood furniture.





Eucalyptus globulus provided 64% of defect free pieces and the maximum return of pieces acceptable for furniture. It also produced the smallest amount of torn grain, here 32% (Table 5, planing condition 2). *Eucalyptus sideroxylon* produced similar results with 64% of defect free pieces and 36% of pieces exhibiting torn grain. Both species produced less torn grain than *Eucalyptus regnans* (51%) where the other species produced slightly more (61-76%). *Corymbia maculata* produced the most torn grain (76%), and this defect contributed solely to the 16% reject rate, as this species showed no raised grain. The presence of torn grain was not linked to the density of the species. *Eucalyptus camaldulensis* also exhibited a large percentage of torn grain (75%), although not deep enough to affect the reject rate. Only three plantation species exhibited raised grain compared to the other species, although not serious enough to affect the reject rate. Raised grain is more likely to occur with lower density species such as *Eucalyptus camaldulensis* as demonstrated by Davis (1962).

Planing condition	1		1		1 2		3		4		5		6		7		8	
	Torn	Raised																
Eucalyptus regnans	27	41	51	4	41	0	24	10	49	6	47	16	50	4	50	11		
Eucalyptus globulus	11	18	32	4	21	3	28	16	32	4	86	16	86	43	100	0		
Eucalyptus saligna	57	26	62	4	65	4	66	33	78	0	100	66	100	33	100	33		
Eucalyptus grandis	55	31	61	0	61	3	100	66	71	10	100	0	100	0	100	0		
Corymbia maculata	62	27	76	0	73	5	53	0	80	0	66	6	66	0	53	0		
Eucalyptus camaldulensis	75	25	75	12	62	0	75	0	87	0	75	0	50	25	75	0		
Eucalyptus sideroxylon	50	7	36	0	21	0	28	0	43	0	93	0	93	0	93	7		
Eucalyptus cladocalyx	26	20	61	0	50	0	36	0	43	0	86	0	64	0	78	0		

Table 5. Percentage of pieces exhibiting torn or and raised grain after each planing condition.

Torn Grain or chipped grain. Backsawn (plainsawn) timber planed with and against the grain.

CONCLUSIONS

This project provides the necessary technical information on machining of a number of potential hardwood species which have met tree growth and primary processing requirements regarding their potential for high quality furniture and furnishing products. The data obtained within this study will allow optimising the machining process of plantation-grown wood in Australia and increase value from the current plantation resource.

All species performed well producing equivalent or better results than mature traditional furniture species, and could be used for high value furniture manufacturing. Tungsten carbide cutters produced better results than high-speed steel for most eucalypts and the grinding of a small chip-breaker usually produced improving results as the size of the chip-breaker was reduced. Grain orientation did not affect the planed surfaces for some species but planing with the grain usually produced better surface. Recovery and presence of torn grain could not be related to the wood density.

REFERENCES

ABARES. 2013. Australia's State of the Forests Report 2013. Australian Bureau of Agriculture and Resource Economics and Sciences. Canberra, Australia. 464 p.

ASTM. 2011. D 1666-87. Standard test methods for conducting machining tests of wood and wood-based materials. American Society for Testing and Materials, Philadelphia, PA.

Bendtsen, B.A. 1978. Properties of wood from improved and intensively managed trees. *Forest Prod J* 28(10):61-72.

Davis, E.M. 1962. Machining and related characteristics of United States hardwoods. USDA Tech. Bull. 1267. For. Prod. Lab., Madison, Wis.

de Moura Palermo, G.P.; de Figueiredo Latorraca, J.V. ; de Moura, L.F. ; Nolasco, A.M. ; de Carvalho, A.M. ; Garcia, R.A. 2014. Surface roughness of heated *Eucalyptus grandis* wood. *Maderas-Cienc Tecnol* 16(1):3-12.

Gavran, M. 2012. Australian Plantation Statistics 2012 Update. ABARES technical report. Australian Bureau of Agricultural and Resource Economics and Sciences.

Gavran, M.; Parsons, M. 2011. Australian Plantation Statistics 2011, Australian Bureau of Agricultural and Resource Economics and Sciences.

Kingston, R.S.T.; Risdon, C.J.E. 1961. Shrinkage and Density of Australian and Other South-West. Pacific Woods. CSIRO Division of Forest Products. Tech. Paper No. 13.

Kopač, J.; Šali, S. 2003. Wood: an important material in manufacturing technology. J Mater Process Technol 133:134-142.

Leitz. 1997. Leitz Lexicon - A comprehensive tool selection catalogue. Gebr. Leitz GmbH & co., Oberkochen, Germany.

Malkoçoğlu, A.; Özdemir, T. 2006. The machining properties of some hardwoods and softwoods naturally grown in Eastern Black Sea Region of Turkey. *J Mater Process Technol* 173:315-320.

Nolan, G.; Greaves, B.; Washusen, R.; Parsons, M.; Jennings, S. 2005. Eucalypt plantations for solid wood products in Australia - A Review. Forest and Wood Products Research and Development Corporation. 138 p.

Ozarska, B. 1997. Introduction to Australian research on utilising native hardwoods for high value-added wood products. WIN-Woodworking international, 1/97 pp. 52-53.

Porankiewicz, B.; Goli, G. 2014. Cutting forces by oak and douglas fir machining. *Maderas-Cienc Tecnol* 16(2):199-216.

Thoma, H.; Peri, L; Lato, E. 2015. Evaluation of wood surface roughness depending on species characteristics. *Maderas-Cienc Tecnol* 17(2):285-292.

VicForests. 2010. Plantations - complementing Victoria's native forest timber. VicForests, Melbourne, Australia. 2 p.

Waugh, G.; Rozsa, A.N. 1991. Grade descriptions. CSIRO Forestry and Forest Products & Holmesglen Institute, Internal Report.